CANYON RIDGE® collection LIMITED EDITION SERIES | ULTRA-GRAIN® SERIES



America's Favorite Garage Doors®



clopay.com

CANYON RIDGE® collection

Clopay offers a complete portfolio of design options for homeowners who love the look of wood, but not the upkeep.

Constructed in durable, low-maintenance steel and composite, these faux wood alternatives offer the best of both worlds – the realism and beauty of a natural stained wood appearance combined with the strength and energy efficiency of insulated steel.

Clopay's extensive selection of faux overlays, designs, windows, decorative hardware and finish colors can complement any home style and budget.



Canyon Ridge[®] Collection Limited Edition Series Design 11 Shown in Dark Finish with Pecky Cypress Cladding, Clear Cypress Overlays and ARC3A Window Design (Model CAN211PCARC3A).

CANYON RIDGE® COLLECTION LIMITED EDITION SERIES

Beautiful and unique, Canyon Ridge[®] Collection Limited Edition Series carriage house doors are constructed of an energy efficient, durable steel core and finished with full composite cladding and overlays that have the appearance of authentic wood doors.

The cladding and overlay materials are molded from actual wood pieces

to replicate the natural texture and intricate grain patterns of the species they emulate. These two layers are attached to an Intellicore® polyurethane insulated steel door for added strength and energy efficiency.

The end result is a distinctive, customized wood-look door that is often indistinguishable from the real thing.



Surface Detail



Canyon Ridge[®] Collection Limited Edition Series Design 21 Shown in Dark Finish with Clear Cypress Cladding, Clear Cypress Overlays and ARCH3 Window Design (Model CAN221CCARCH3).



Canyon Ridge® Collection Ultra-Grain® Series Design 12 Shown in Medium Finish with Clear Cypress Overlays and REC14 Window Design (Model CAN212NCREC14).

CANYON RIDGE® COLLECTION ULTRA-GRAIN® SERIES



Canyon Ridge[®] Collection Ultra-Grain[®] Series Design 22 Shown in Medium Finish with Clear Cypress Overlays and REC13 Window Design (Model CAN222NCREC13).

An attractive and more economical alternative to the Limited Edition Series, this door features a 2" Intellicore® polyurethane insulated steel base door with Ultra-Grain®, a durable, natural-looking, woodgrain paint finish. Stained Clear Cypress composite overlays are applied to the steel door surface to create beautiful carriage house designs.



Surface Detail

CANYON RIDGE® COLLECTION LIMITED EDITION SERIES

faux wood. REAL BEAUTY.

Canyon Ridge® Collection Limited Edition Series Design 22 Shown in Medium Finish with Clear Cypress Cladding, Mahogany Overlays and ARCH4 Window Design (Model CAN222CMARCH4).

LIMITED EDITION SERIES

5-LAYER CONSTRUCTION

intellicore[®] insulation technology

Warmer. Quieter. Stronger.


Canyon Ridge[®] Collection Limited Edition Series doors featuring Intellicore[®] insulation technology represent the ultimate smart choice for homeowners. Clopay's Intellicore is a proprietary polyurethane foam that is injected into a garage door, expanding to fill the entire structure. The result is a door with incredible strength and durability. Its dense insulation also produces a quieter door, while its industry-leading 20.4 R-value provides year-round comfort and improved energy efficiency. Smart, indeed.



applicable for new construction in California areas designated as "Fire Hazard Severity Zones". Calculated door section R-value is in accordance with DASMA TDS-163.



MATERIAL DESIGN OPTIONS





Canyon Ridge® Collection Limited Edition Series Design 12 Shown in Whitewash Finish with Mahogany Cladding, Mahogany Overlays and SQ23 Window Design (Model CAN212MMSQ23).

COLORS











Walnut Finish

Dark Finish

Medium Finish

Whitewash Finish

Primed

Cladding and Overlays are finished in the same color. Whitewash Finish available only on Mahogany Cladding and Overlays. Doors can be ordered primed for those homeowners wishing to custom paint or stain their doors. Due to the printing process, above colors may vary.

DOOR DESIGNS



SERIES 2



Design 21



-

Design 23

SERIES 3



Door widths available 6'2" to 20'0" wide in 2" increments. Designs 22, 23, 34 and 35 are not available 10'2" to 14'10" wide. Door heights available 6'0" to 10'0" high in 3" increments. 6'3" high doors are not available with windows. See your Clopay Dealer for details.

6

WINDOW DESIGNS / TOP SECTIONS

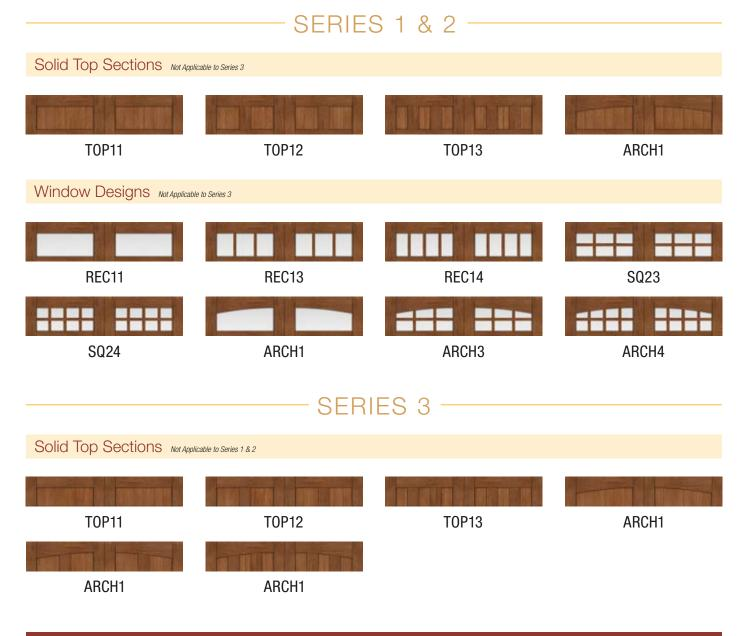
Top sections are available in solid panels or with windows in Rectangular, Square and Arched Designs. 1/8" DSB glass is standard. Obscure, Seeded, Insulated DSB, Insulated Obscure and Insulated Seeded are also available options. Glass available on Series 1 and 2 only.





Seeded glass option availabl on all window designs.

Attractive beveled edge clip-in grilles are removable for easy cleaning.



ADDITIONAL SIZES & WINDOWS

Due to the extensive design options, not all sizes, window and top sections are shown.

See your Clopay Dealer or go to www.clopay.com for more details.



10'4" - 14'10" WIDE DOORS

15'0" - 20'0" WIDE DOORS

CANYON RIDGE[®] COLLECTION
 ULTRA-GRAIN[®] SERIES

CLASSIC and REFINED.



TOH is a registered trademark of his Old House Ventures. Inc Used by permission

Canyon Ridge® Collection Ultra-Grain® Series Design 11 Shown in Walnut Finish with Clear Cypress Overlays and REC13 Window Design (Model CAN211NCREC13).

ULTRA-GRAIN® SERIES

intellic@re[®] insulation technology

Warmer. Quieter. Stronger.

Canyon Ridge® Collection Ultra-Grain® Series doors featuring Intellicore® insulation technology represent the ultimate smart choice for homeowners. Clopay's Intellicore is a proprietary polyurethane foam that is injected into a garage door, expanding to fill the entire structure. The result is a door with incredible strength and durability. Its dense insulation also produces a quieter door, while its industry-leading 18.4 R-value provides year-round comfort and improved energy efficiency. Smart, indeed.



4-LAYER CONSTRUCTION

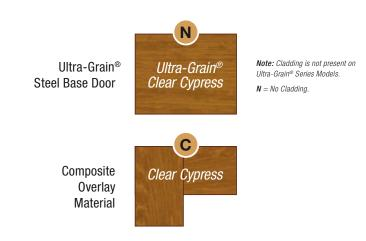
areas designated as "Fire Hazard Severity Zones".

accordance with DASMA TDS-163



CANYON RIDGE® COLLECTION . ULTRA-GRAIN® SERIES

MATERIAL DESIGN OPTIONS





Canyon Ridge® Collection Ultra-Grain® Series Design 36 Shown in Medium Finish with Clear Cypress Overlays and TOP11 (Solid) Top Section (Model CAN236NCTOP11).

COLORS



Walnut Finish

Medium Finish

Composite Overlays and Window Grilles are finished in the same color as the Ultra-Grain® base door. Due to the printing process, above colors may vary.

DOOR DESIGNS

	— SERIES 1 —	
-		
Design 11	Design 12	Design 13
	— SERIES 2 —	



Design 21



Design 23

SERIES 3

Design 22



Design 35

Door widths available 6'2" to 20'0" wide in 2" increments. Designs 22, 23, 34 and 35 are not available 10'2" to 14'10" wide. Door heights available 6'0" to 10'0" high in 3" increments. 6'3" high doors are not available with windows. See your Clopay Dealer for details.

WINDOW DESIGNS / TOP SECTIONS

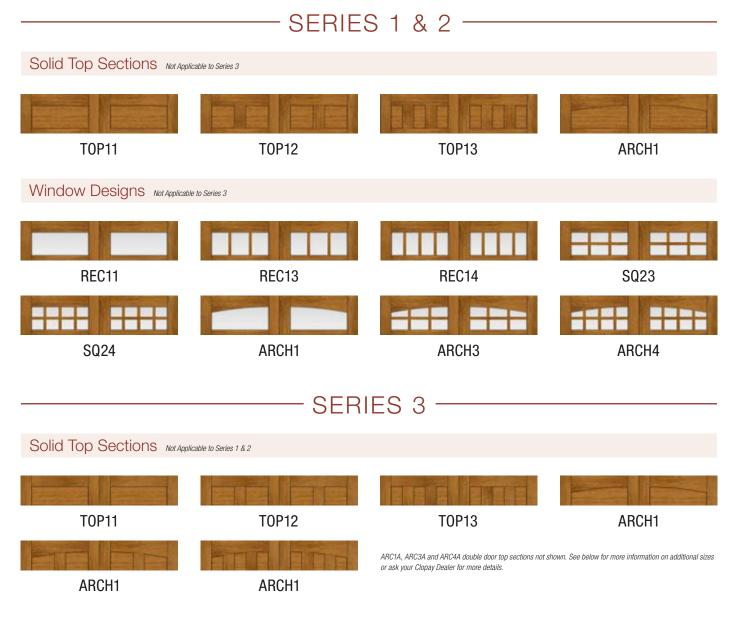
Top sections are available in solid panels or with windows in Rectangular, Square and Arched Designs. 1/8" DSB glass is standard. Obscure, Seeded, Insulated DSB, Insulated Obscure and Insulated Seeded are also available options. Glass available on Series 1 and 2 only.





Seeded glass option available on all window designs.

Attractive beveled edge clip-in grilles are removable for easy cleaning.



ADDITIONAL SIZES & WINDOWS

Due to the extensive design options, not all sizes, window and top sections are shown.

See your Clopay Dealer or go to www.clopay.com for more details.



ARCH3 WINDOWS

10'4" - 14'10" WIDE DOORS -

ARC3A WINDOWS

ARCH3 WINDOWS



15'0" - 20'0" WIDE DOORS

DESIGNING YOUR CANYON RIDGE® DOOR

The information below assists in selecting the appropriate model number.

CANYON RIDGE® LIMITED EDITION SERIES

Canyon Ridge Door Thickness* Design Cladding Material * Material * Window Design/Top Section

* 2 = 2" Polyurethane. †See cladding and overlay design options.

CANYON RIDGE® ULTRA-GRAIN® SERIES Canyon Ridge Door Thickness* Cladding Material Design Overlay Material Window Design/Top Section CANN 2 13 N C REC13 * 2 = 2" Polyurethane. †See overlay design options. *Section *Section

FINISHING AND CARE

Proper care and maintenance are imperative for long-term performance and appearance of Canyon Ridge[®] Collection doors. Periodic inspection and maintenance of the composite cladding and overlays are required. Complete finishing and maintenance instructions are provided with the door and are also available from your Clopay Dealer or online at www.clopay.com.

A FOCUS ON

Clopay is committed to designing, manufacturing and distributing garage doors that enhance the beauty, safety

and value of your home while minimizing the impact on the environment.

The Canyon Ridge[®] Collection helps conserve natural resources by providing a durable, reliable, low-maintenance, energy efficient door insulated with polyurethane. The steel used in Clopay's doors is made from over 75% recycled content. All Clopay doors are made in the U.S., minimizing shipping, damage and handling.

For more details on Clopay's green practices visit: *clopaydoor.com/green.aspx*



For more detailed product specification information or availability of our Canyon Ridge[®] Collection Garage Doors, please contact your Clopay Dealer. To locate a dealer to help you select the right door for your home, just go to www.clopaydoor.com/dealer or call 1-800-2CLOPAY (225-6729).

Follow us on 📑 🚟 🕒 😰 🛃



DECORATIVE HARDWARE

Attractive black powder coated grip handles and step plates are provided standard to further enhance the carriage house design. Optional antique black iron hardware, including handles, operable L-keylocks, strap hinges, door knockers and studs, are available to provide the look of a classic carriage house door.

